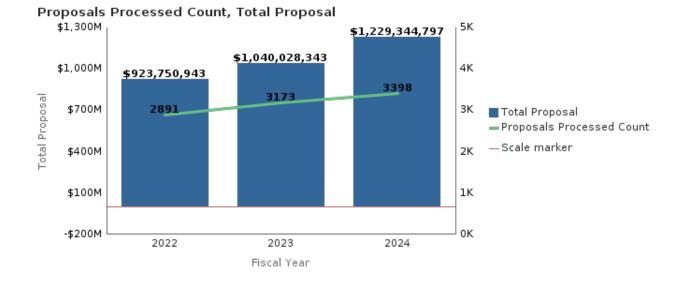
Office of Research Administration KPI Summary/Highlights Proposals FYTD – April 2024

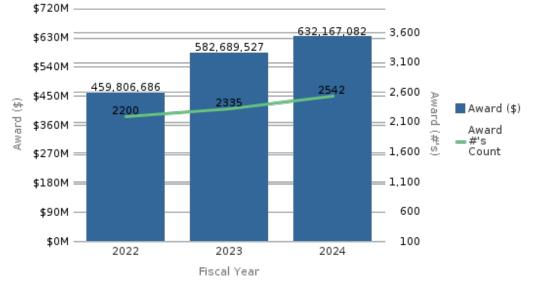
| | | | | 2022 | | 2023 | | 2024 |
|------------------------------|---------|--------------------------|----------------|--------------|-----------------|--------------|-----------------|--------------|
| School | | % change 2023 vs 2024 | Total Proposal | Proposed (#) | Total Proposal | Proposed (#) | Total Proposal | Proposed (#) |
| College of Arts and Sciences | 11.66% | 31.35% | \$41,395,789 | 218 | \$46,223,307 | 247 | \$60,716,438 | 282 |
| Medicine | 7.28% | 24.05% | \$656,545,749 | 2058 | \$704,336,281 | 2244 | \$873,742,359 | 2414 |
| Nursing | 16.03% | 17.52% | \$28,416,555 | 94 | \$32,973,122 | 102 | \$38,749,694 | 118 |
| Other | -33.14% | 233.72% | \$6,367,377 | 39 | \$4,257,302 | 41 | \$14,207,257 | 43 |
| Public Health | 97.61% | -4.38% | \$85,441,523 | 366 | \$168,839,913 | 435 | \$161,445,188 | 435 |
| Yerkes | -21.01% | -3.49% | \$105,583,950 | 116 | \$83,398,418 | 104 | \$80,483,861 | 106 |
| Grand Total | | | \$923,750,943 | 2891 | \$1,040,028,343 | 3173 | \$1,229,344,797 | 3398 |



Office of Research Administration KPI Summary/Highlights Awards FYTD – April 2024

| | | | 202 | 22 | 2023 | | 2024 | |
|------------------------------|---------|--------------------------------|-------------|-----------|-------------|-----------|-------------|-----------|
| | | % Variance 2023 vs 2024(\$) | Award (\$) | Award (#) | Award (\$) | Award (#) | Award (\$) | Award (#) |
| College of Arts and Sciences | 9.03% | 39.88% | 18,609,019 | 86 | 20,288,845 | 102 | 28,380,302 | 134 |
| Medicine | 35.80% | 4.99% | 294,641,692 | 1681 | 400,128,459 | 1807 | 420,090,230 | 1925 |
| Nursing | 87.87% | -34.48% | 9,003,110 | 39 | 16,914,566 | 45 | 11,083,206 | 55 |
| Other | 149.24% | 72.37% | 3,799,558 | 53 | 9,469,945 | 43 | 16,323,305 | 57 |
| Public Health | 19.90% | 14.16% | 78,552,417 | 259 | 94,181,068 | 268 | 107,516,863 | 306 |
| Yerkes | -24.45% | 16.94% | 55,200,890 | 82 | 41,706,644 | 70 | 48,773,176 | 65 |
| Grand Total | | | 459,806,686 | 2200 | 582,689,527 | 2335 | 632,167,082 | 2542 |

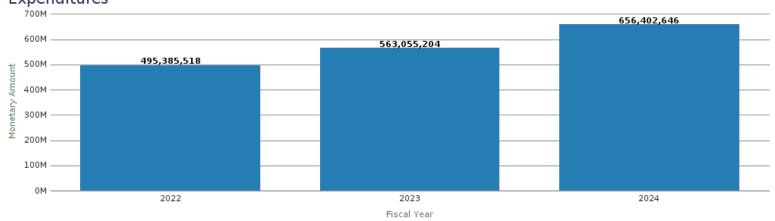
Award (\$), Award #'s Count



Office of Research Administration KPI Summary/Highlights Expenditures FYTD – April 2024

Expenses 3-Year Variance By Operating Unit

| | | | Expenditures | | |
|--------------------|-------------------|---------------------------------|--------------|-------------|-------------|
| PPY to PY Variance | PY to CY Variance | School | 2022 | 2023 | 2024 |
| 3.85% | 26.70% | College or Arts and Sciences | 22,453,634 | 23,318,673 | 29,545,133 |
| 13.33% | 15.85% | Medicine | 324,931,731 | 368,233,064 | 426,607,720 |
| 32.97% | 14.37% | Nursing | 9,430,491 | 12,539,876 | 14,341,682 |
| 19.85% | 16.07% | Other | 7,709,998 | 9,240,109 | 10,724,879 |
| 15.61% | 28.60% | Public Health | 75,368,554 | 87,132,937 | 112,053,552 |
| 12.79% | 0.86% | Yerkes | 55,491,110 | 62,590,546 | 63,129,679 |
| | | Grand Total | 495,385,518 | 563,055,204 | 656,402,646 |



Expenditures